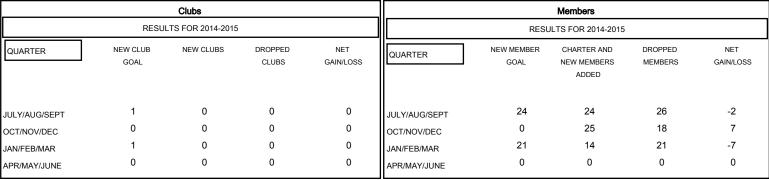


MONTHLY MEMBERSHIP PROGRESS REPORT

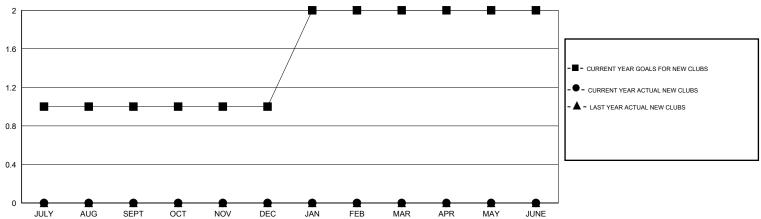
District 20 S

Results as of: 1/31/2015

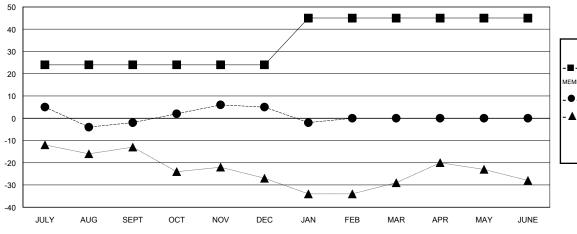




GOALS AND ACTUAL NEW CLUBS CUMULATIVE



GOALS AND ACTUAL MEMBERS CUMULATIVE



-=-	CURRENT	YEAR GOALS FOR NEW
МЕМВ	ERS	

- CURRENT YEAR ACTUAL MEMBERS

- LAST YEAR ACTUAL MEMBERS

DROPPED CLUBS: 0	
DROPPED MEMBERS	
DECEASED	10
CLUB CANCELLED	0
OTHER	55
TOTAL	65

25 CLUBS OF 42 ADDED 1 OR MORE	GENDER DISTRIBUTION	
NEW MEMBERS	MALE FEMALE	966 (75.29%) 317 (24.71%)

CLICK HERE FOR HEALTH

ASSESSMENT DATA

FAMILY UNIT MEMBERS

46

HEAD OF HOUSEHOLD

22

NON-HEAD OF HOUSEHOLD

24